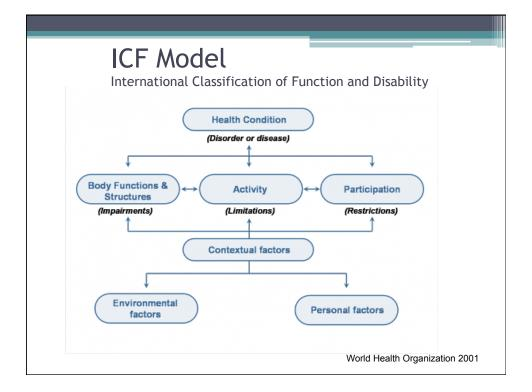


George L. Engel (1913-1999)

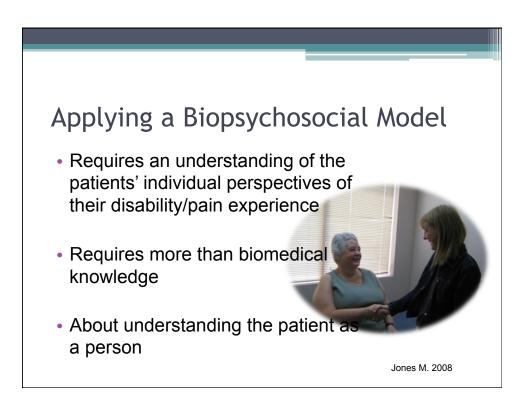


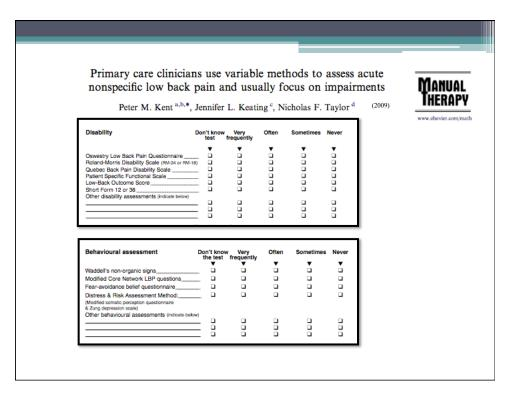
Founder of the Biopsychosocial Model

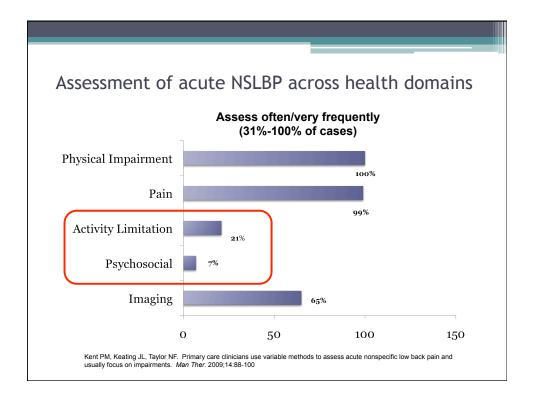
"The need for a new model: A challenge for biomedicine"



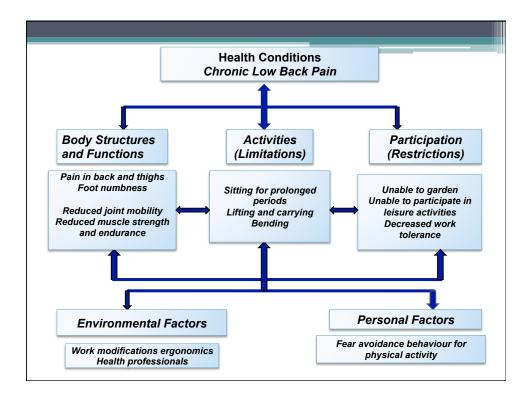


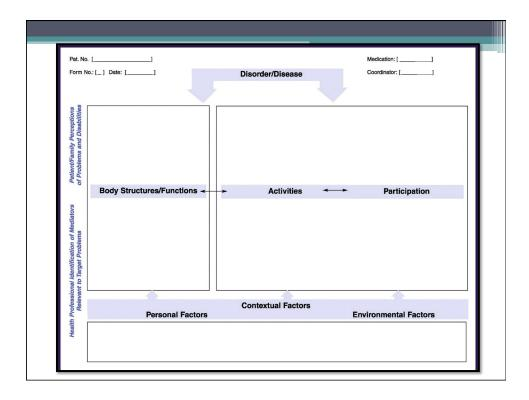


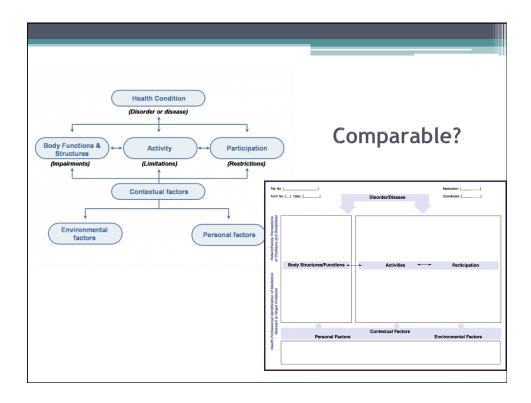


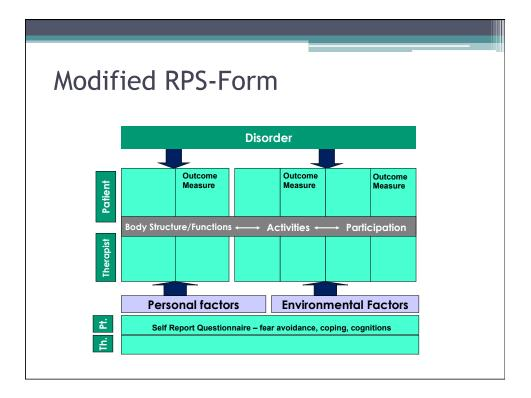


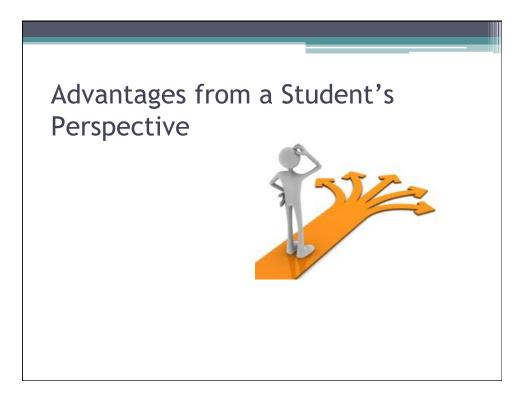
The assessment of function	activity li ning in ac		
Proportion of survey respondents who report using these assessment techniques in acute NSLBP	Often/very frequently (31-100%)		At any time (1-100%)
Use of Assessment Techniques	s of activity lin	nitation	
Patient – Specific Functional Scale	13% (10-16%)		23% (19-27%)
Oswestry Questionnaire	6% (4-8%)		20% (16-24%)
Roland Morris Scale	3% (1-5%)		10% (7-13%)
LB Outcome Score	2% (1-3%)		6% (4-8%)
Quebec Disability Scale	2% (1-3%)		7%(5-9%)
Short Form 12 or 36	1% (0-2%)		4% (2-6%)
Use of assessment techniques	of psychosod	ial function	
Waddell's Non-organic Signs	4% (2-6%)		15%(12-18%)
Fear-avoidance Questionnaire	1% (0-2%)		6% (4-8%)
Distress and Risk Assessment Method	1% (0-2%)		4% (2-6%)





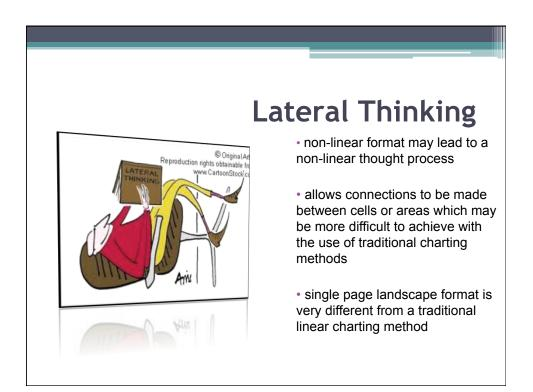






Advantages:

- Encourages a biopsychosocial perspective and allows the student to identify all factors within the ICF model
- In formulating the objective examination directs the student to consider the most appropriate objective tests and outcome measures to use
- Highlights the other contextual factors personal and environmental which may affect prognosis / recovery
- Enables the clinician to identify factors which can be modifiable



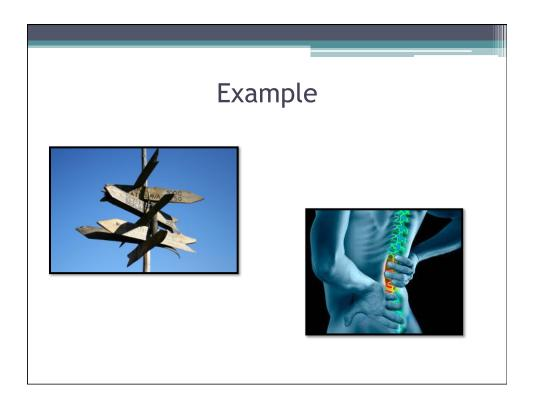
Lateral Thinking

- Not necessarily sequential or predictable
- Involves restructuring the space
- Generates new ideas, new patterns
- Looking a things in a new way
- Being prepared to explore
- Welcoming outside information as stimulus to new insight



Jones M. 2008

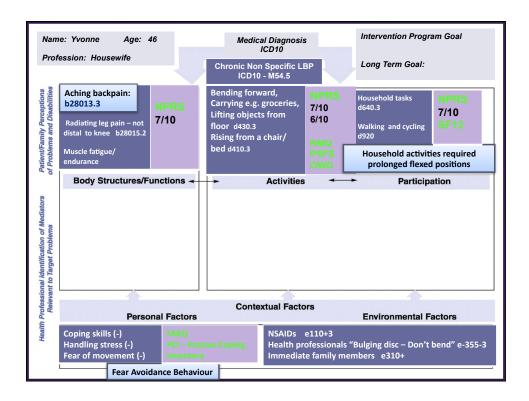
Description of a subjective examination Video presentation of a subjective examination Written case history Role playing / simulated case Use of more difficult cases allow students to explore the various constructs within the ICF model

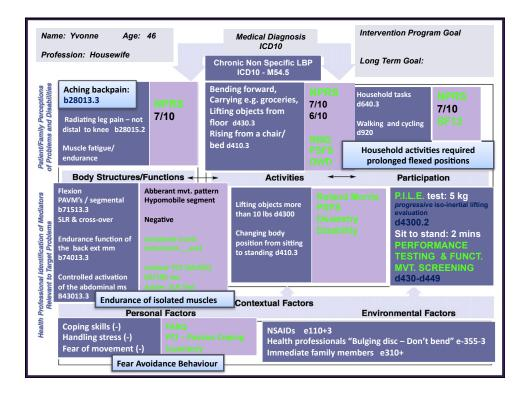


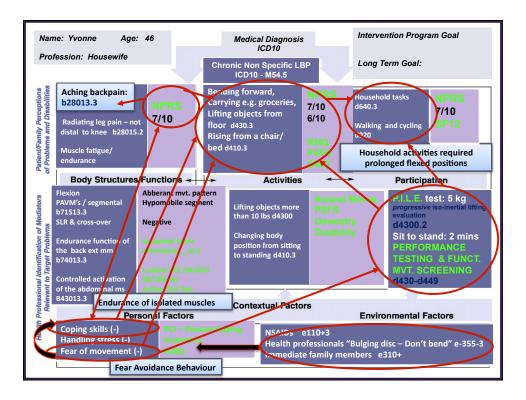
Yvonne
 ♀ 46 yr. old housewife LBP >4 years, radiating to left upper leg GP referral after previous physiotherapy treatment was unsuccessful in relieving symptoms "Slipped disk; careful not to bend!" Recent MRI √ General Health √ Likes to walk and cycle 3 times / week NSAID' s > 5/7 days














References:

Steiner WA, Ryser L, Huber E, Uebelhart D, Aeschlimann A, Stucki G. Use of the ICF model as a clinical problem-solving tool in physical therapy and rehabilitation medicine. *Physical Therapy* 2002;82(11):1098-1107

Allan CM, Campbell WN, Guptill CA, Stephenson FF, Cambell KE. A Conceptual model for interprofessional education: The International Classification of Functioning, Disability and Health (ICF). *Journal of Interprofessional Care*. June 2006;20(3):235-245

Kent PM, Keating JL, Taylor NF. Primary care clinicians use variable methods to assess acute nonspecific low back pain and usually focus on impairments. *Man Ther.* 2009;14:88-100

Stier-Jamar M. Cieza A. Borchers M. Stucki G. How to Apply the ICF and ICF Core Sets for Low Back Pain. Clin J Pain 2009;25(1):29-38

Rundell SD, Davenport TE, Wagner T. Physical therapist management of acute and chronic low back pain using the World Health Organization's Interna- tional Classification of Functioning, Disability and Health. *Phys Ther.* 2009;89: 82–90.

World Health Organization. International Classification of Functioning, Disability and Health: ICF. Geneva: WHO 2001

Jones M. Clinical Reasoning: Understanding the problem and the person through "Diagnostic" and "Narrative" reasoning. Montreal 2008

Personal communication with Paul Philips MScPT

